



# Twig Bench

Twig is a modular seating system made of lightweight GFRC Concrete, available in any of our 11 GFRC colors in Acid Etch or Sandblast finish.

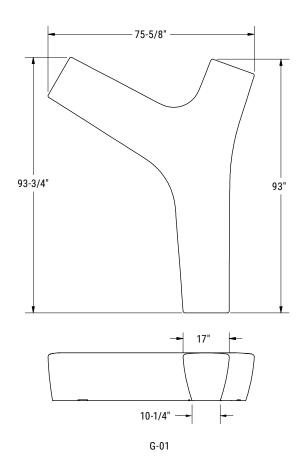
Well suited to courtyards and plazas, multi-family, civic, and campus locations, Twig can be mounted with external or concealed mounts. Stainless steel skate-stops are available.

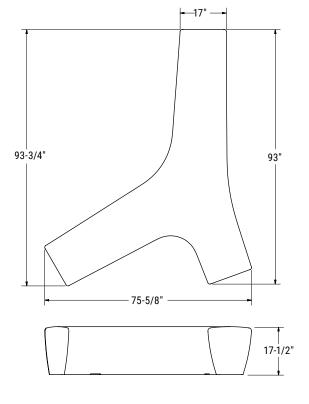


### Twig Benches

- Each Twig has three branches, of which the ends have the same profile; this makes Twig highly configurable.
- 4-5 people can sit comfortably on one Twig.
- Available in all our lightweight GFRC concrete colors in Acid Etch or Sandblast finish.
- · Stainless steel skate stops available.
- · Choose either External or Concealed Mounting Brackets.








G-02

PRODUCT	DESCRIPTION	OVERALL LENGTH	OVERALL WIDTH	SEAT WIDTH	HEIGHT	SEATING CAPACITY	WEIGHT (LBS)
G-01	Twig Bench, GFRC Concrete	93-3/4"L	75-5/8"	17"	17-1/2"	4 to 5	550-625
G-02	Twig Bench Reverse, GFRC Concrete	93-3/4"L	75-5/8"	17"	17-1/2"	4 to 5	550-625
GSS	Skate Stop		3"			NA	1

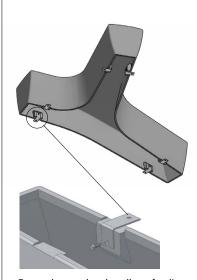
## Twig Bench

#### TWO PARTS, UNLIMITED CONFIGURATIONS

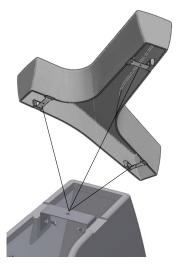
All have the same profile so you can create unique configurations.



#### TWIG BENCH MOUNTING OPTIONS

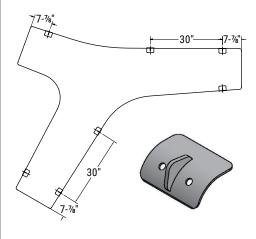


External mount bracket allows for direct adjustable anchoring.



Concealed mount bracket keeps the bench in place with epoxy anchors.

#### OPTIONAL TWIG SKATE STOP OPTIONS



Skate stops sold separately. See diagram for recommended quantity and placement.

